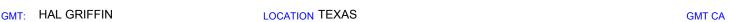
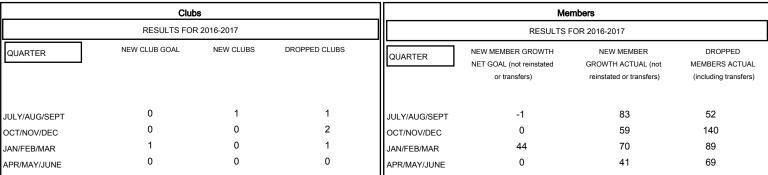


MONTHLY MEMBERSHIP PROGRESS REPORT

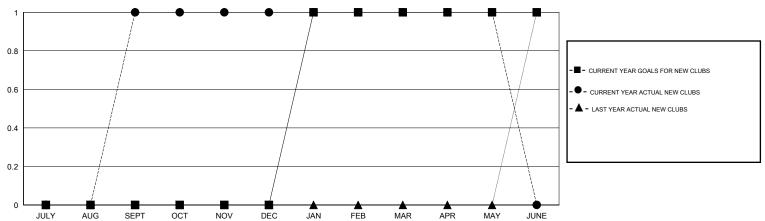
District 2 S1

Results as of: 5/31/2017

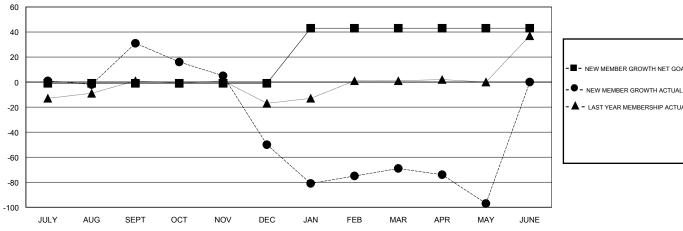








GOALS AND ACTUAL MEMBERS CUMULATIVE



- 🔳 -	NEW MEMBER GROWTH NET GOAL	

- LAST YEAR MEMBERSHIP ACTUAL

DROPPED CLUBS: 4			
DROPPED MEMBERS			
DECEASED	23		
CLUB CANCELLED	15		
OTHER	312		

TOTAL MBR0181 350

0 CLUBS OF 55 ADDED 1 OR MORE	
IEW MEMBERS	

MALE	1,251 (73.54%)			
FEMALE	450 (26.46%)			
TOTAL FAMILY UNIT MEMBERS				

GENDER DISTRIBUTION

CLICK HERE FOR CUMULATIVE	
MEMBERSHIP DATA	
	FAMILY MEMBERS PAYING HALF
	DUES

224

114